Versus Audio USER GUIDE

How to Sign up, Purchase, Register Products, and Download by **VERSUS AUDIO**

Versus Audio USER GUIDE

■Versus Audio USER GUIDE	03
■How to Sign up	04
■Purchase, Register Products, and Download	06

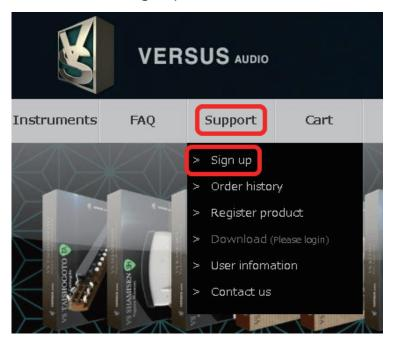
■Versus Audio USER GUIDE

The Versus Audio USER GUIDE provides instructions on how to sign up for the website, purchase products, and register and download products.

■How to Sign up

In order to purchase products from Versus Audio (hereafter referred to as "this site"), you must complete the sign-up process and log in.

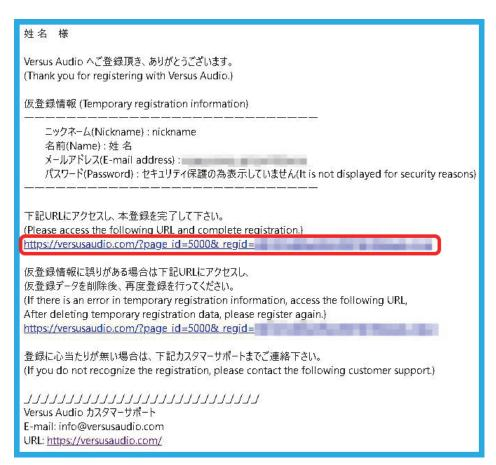
(1) Click [Support] and then click [Sign up].



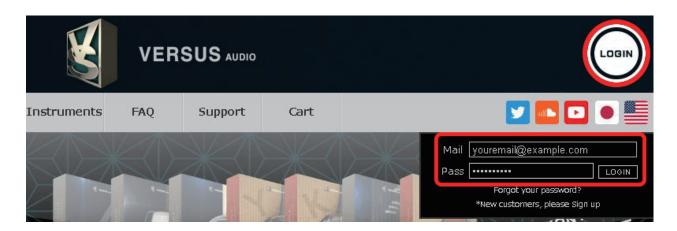
(2) After entering all the information and clicking the [Sign up] button, a "Confirm sign up" e-mail will be sent.



(3) Access the URL in the "Confirm sign up" e-mail sent to you to complete this registration.

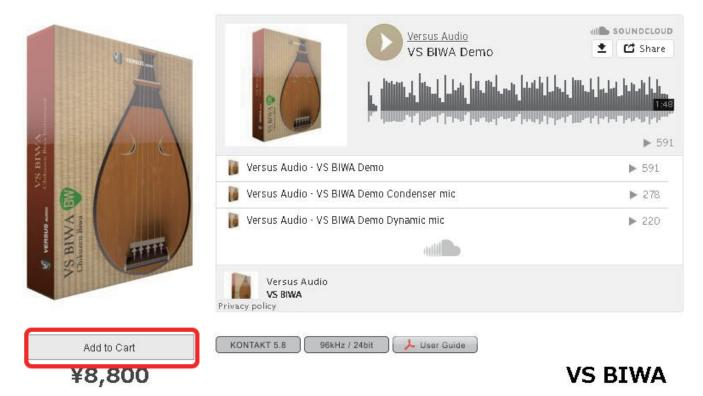


(4) Return to the site and press the [LOGIN] button to display the login form. Enter your e-mail address and password in the form, and press the [LOGIN] button in the form to log in.

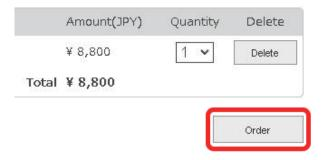


Purchase, Register Products, and Download

(1) Open the product page and click the [Add to Cart] button.



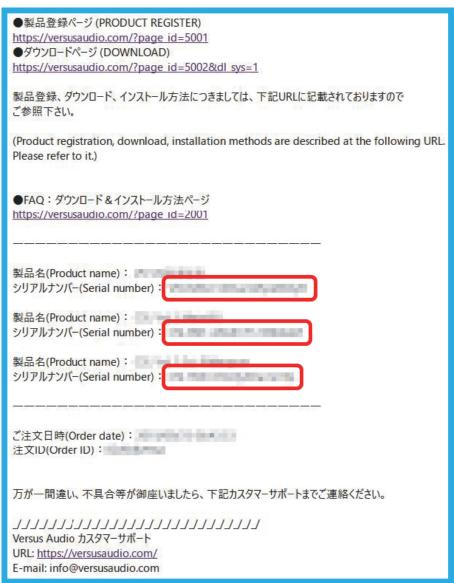
(2) Click the [Order] button on the cart page to move to the confirmation page.

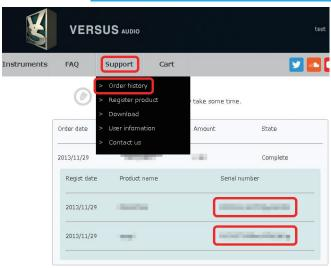


(3) Click the [Purchase] button on the confirmation page to move to the PayPal payment page and complete the payment. (You will need a Paypal account.)



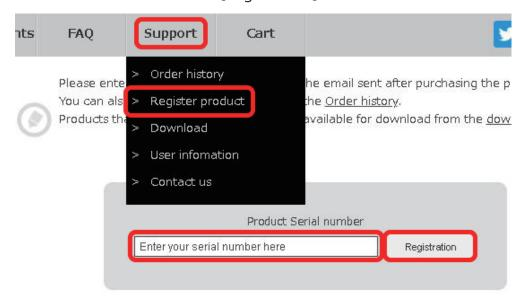
(4) An email containing the serial number will be sent to you upon completion of purchase. Copy the serial number in the email.





←You can also check the serial number from the [Order history] page.

(5) Click the [Support] button, and then click [Register product]. Enter the serial number and click the [Registration] button.



(6) Click the [Support] button, and then click [Download]. Click the [Download] button of the registered product to start the download.

